




High Definition, High Brightness and Flexible Installation for 24/7 Operation






Bright 600 cd/m² image is clear even in brightly lit areas

4x the pixel resolution of Full-HD, showing lifelike images with incredible realism.





Built-in media player provides 4K signage without a separate PC

4K still images or videos can easily be displayed without the need of a PC by utilizing a commercially available USB drive.

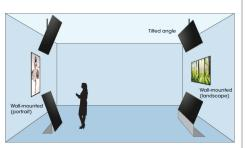
USB Memory Slot



Attach the included cover to prevent theft of a USB memory drive.

Flexible installation

PNHE series supports Landscape /Portrait/ 15° Tilt-forward/15° Tilt-backward installation.

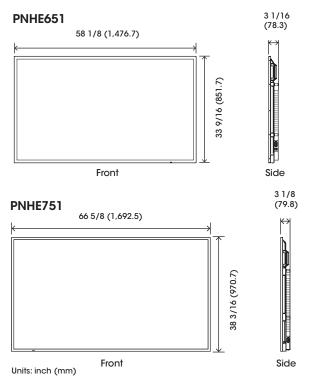


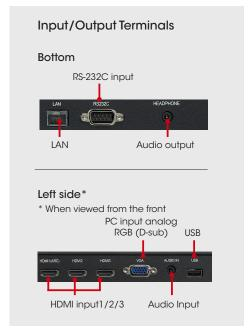
Specifications

Model Name		PNHE651	PNHE751
Installation		Landscape/Portrait/ 15° Tilt-forward/15° Tilt-backward	
LCD Panel		65" class (64 1/2" diagonal) TFT LCD	75" class (74 1/2" diagonal) TFT LCD
	Backlight	LED, full array	
Max. Resolution Max. Display Colors (approx.)		3,840 × 2,160 pixels	
		1,070 million colours	
	Pixel Pitch (H x V)	0.372 × 0.372 mm	0.43 × 0.43 mm
	Max Brightness*1	600 c	cd/m²
Contrast Ratio Viewing Angle (H/V)		1,200 : 1	
		178°/178° (CR ≧10)	
	Active Screen Area (W × H)	56 1/4" × 31 5/8"	64 15/16" × 36 9/16"
	Response Time	8ms (grey to	o grey, avg.)
Computer Input	Video	Analog RGB (0.7 Vp-p) [75Ω]	
	Synchronization	Horizontal/vertical separation (TTL: positive/negative)	
	Plug & Play	VESA DDC2B	
Input Terminals*2	Video	Mini D-sub 15-pin x 1, HDMI x 3	
	Audio	3.5mm mini stereo jack x 1	
	Serial (RS-232C)	D-sub 9 pin x 1	
Output Terminals*2	Video	-	
	Audio	3.5mm mini stereo jack x 1	
	Serial (RS-232C)	D-sub 9 pin x 1	
LAN Terminal		10Base-T/100Base-TX	
Speakers Output		10W + 10W	
Power Requirement		AC 100 - 240 V, 50/60 Hz	
Mounting		4 points, 600 × 400 mm pitch, M8 screw	4 points, 800 × 400 mm pitch, M8 screw
Environmental Conditions	Operating Temperature*3	32°F to 104°F	
	Operating Humidity*3	20% to 80% (no condensation)	
Power Consumption (Input signal waiting state/standby mode ^{*4})		190 W (0.5W / 0.5W)	240 W (0.5W / 0.5W)
Dimensions (approx.)		58 1 / 8 " × 3 1 / 16 " × 33 9 / 16 "	66 5 / 8 " × 3 1 / 8 " × 38 3 / 16 "
Weight (approx.)		75 lbs	61.8 lbs

^{*1} Brightness depends on input mode and other picture settings. Brightness level will decrease over time. Due to the nature of the equipment, it is not possible to precisely maintain a constant level of brightness.
*2 Use a commercially available connection cable for PC and other video connections. *3 Temperature conditions may change when using the monitor together with optional equipment. In such cases, check the temperature conditions specified by the optional equipment. *4 No optional part is attached.

Dimensions









SHARP ELECTRONICS OF CANADA LTD. 335 Britannia Road East, Mississauga, Ontario L4Z 1W9 1-800-567-4277 • www.sharp.ca